




for 4 mm, 0°, 12°, 25° and 70° Endoscopes and Bridge adapters



Endoscopes	Ø	Viewing angle	Enlarged image and objective field	
Fixed eyepiece	4 mm	0°	8650.404	
		12°	8654.411	
		25°	8654.402	
		70°	8650.405	

Sheaths, with obturators			Bridge adapters			
Туре	Fr.	Color code	Insert capacity ( Fr. )	Exam only	Single channel	Double channel
8650.014	16	yellow	1 x 5*			
8650.024	17.5	green	1 x 5 or 2 x 4			
8650.034	19.5	red	1 x 7 or 2 x 5	8650.254	8650.264	8650.284
8650.044	21	blue	1 x 10 or 2 x 6			
8650.054	23	white	1 x 12 or 2 x 7			


<sup>\*</sup>Accepts 5 Fr. ureteral catheters only

Viewing Obturators see page Cys 3.6





For 4 mm, 25° and 70° Endoscopes and Inserts with Albarran Deflector



Endoscopes	Ø	Viewing angle	Enlarged image and objective field
Fixed eyepiece	4	25°	8654.402
	4 mm	70°	8650.405

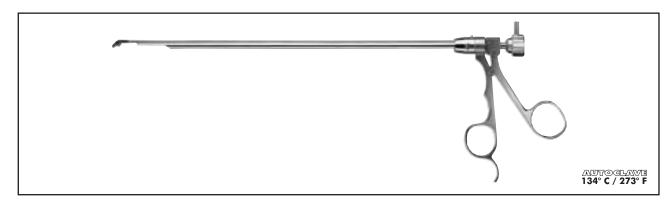
Sheaths, with obturators			Albarran def	lector bridges		
Туре	Fr.	Color code	Capacity ( Fr. )	1 Instrument port	2 Instrument ports	
8650.024	17.5	green	1 x 5 <i>or</i> 2 x 4		8650.204	
8650.034	19.5	red	1 x 7 <i>or</i> 2 x 5	8650.214		
8650.044	21	blue	1 x 10 or 2 x 6			
8650.054	23	white	1 x 12 or 2 x 7			

Viewing Obturators see page Cys 3.6





with 4 mm, 0° Endoscopes

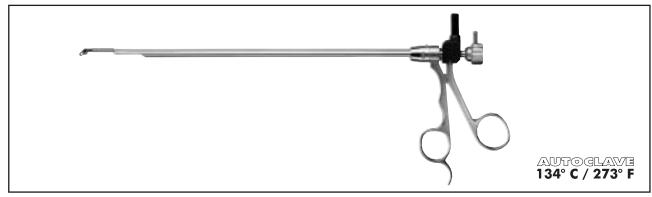


Instrument	For sheaths from	Туре
Biopsy forceps by "Marburg" cutting action, the close proximity of the jaws to the endoscope allows biopsies to be performed even in the area around the bladder neck.	19.5 <i>Fr</i> .	8650.614
Scissors by "Wuppertal" for opening ureteroceles, for cutting intruding sutures, for the removal of polyps at their base and for slitting the ureteral orifice.	19.5 <i>Fr.</i>	8650.644
Foreign body forceps also for crushing small soft calculi.	19.5 Fr.	8650.654
Stone forceps for smaller stones and for removing stone fragments.	23 Fr.	8650.664
Retrograble Biopsy forceps with spoon-shaped jaws, retrograde cutting action, for biopsies in the transition area by the bladder neck / upper wall, as well as in the distal urethra.	19.5 Fr.	8650.774

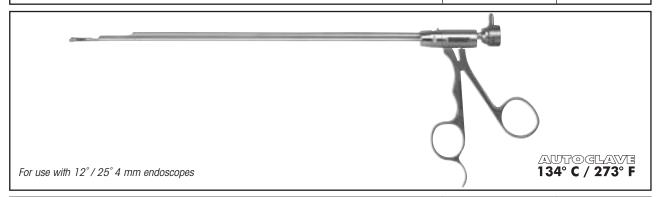




For Cysto-urethroscope 8650 with 4 mm, 0° Endoscopes



Instrument	For sheaths from	Туре
Coagulating biopsy forceps by Tauber for combined biopsy and haemostasis. Particularly suitable for bladder mapping and quadrant biopsy. Instant haemostasis without changing instruments and time-consuming reorientation.	21 Fr.	8650.624



Instrument	For sheaths from	Туре
Biopsy forceps for use with 12° / 25° 4 mm endoscopes	19.5 Fr.	8650.604
Grasping forceps for use with 12° / 25° 4 mm endoscopes	19.5Fr.	8650.684

HF connecting cable, 3M WL, Reusable, ......815.033 or 3M WL, Disposable, 10 / pkg.....415.0030